

## FACILITIES STUDY SESSION

**November 9, 2021** 

#### **Board of Education**

Paul Bokota, President Lauren Brooks Ira Glasky Sharon Wallin Cyril Yu



## **AGENDA**

- Enrollment Update
- Community Development Update
- Districtwide Project Update
- State Funding Update
- Measure E Project Update









## ENROLLMENT UPDATE

## ENROLLMENT PROJECTION PROCESS

#### **Today**

- Review Preliminary California Basic Educational Data System (CBEDS)
   Enrollment for 2021-2022 (Facilities Specific)
- Review Actual Enrollment Compared to Projections

#### **October - December 2021**

- Begin to Prepare Enrollment Projections (2022-2031)
  - Analyze and Implement New Trends
  - Used for Timing of New School Openings (Aggressive)
  - Used for Staffing and Budgetary Projections (Conservative)

#### **Spring 2022 Study Session**

- Enrollment Projection Update (2022-2031)
- Changes to New School Openings/Expansions



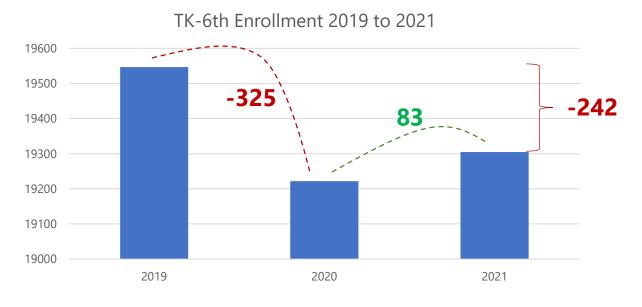
#### **ACTUAL ENROLLMENT CHANGES**

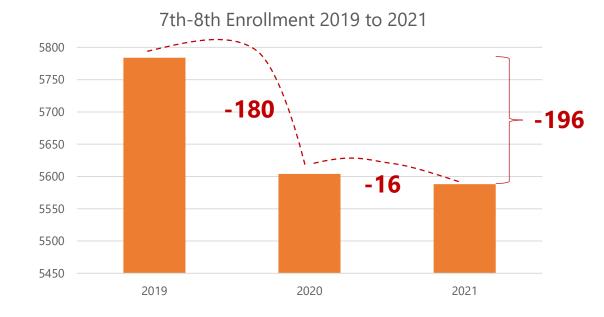
#### Enrollment Change October 2019 to 2021

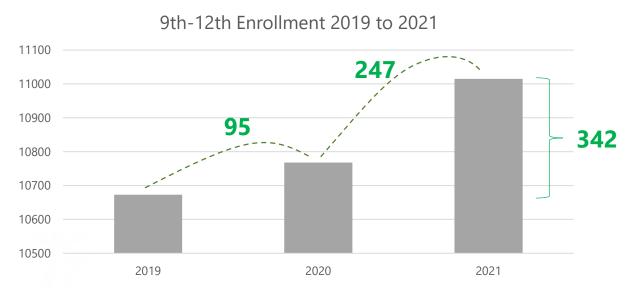
<b>Grade Level</b>	2019 Enrollment	2020 Enrollment	2021 Enrollment	Change 2019 to 2021	% Change 2019 to 2021
TK - 6th	19,547	19,222	19,305	-242	-1.2%
7th - 8th	5,784	5,604	5,588	-196	-3.4%
9th - 12th	10,673	10,768	11,015	342	3.2%
Total*	36,004	35,594	35,908	-96	-0.3%

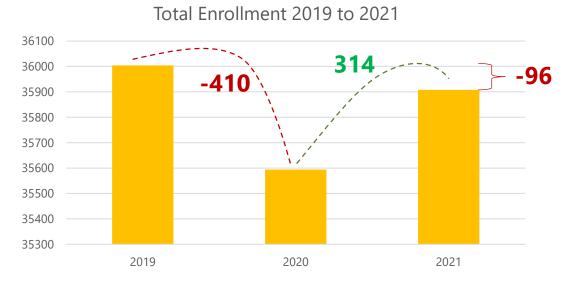


### **ACTUAL ENROLLMENT CHANGES**





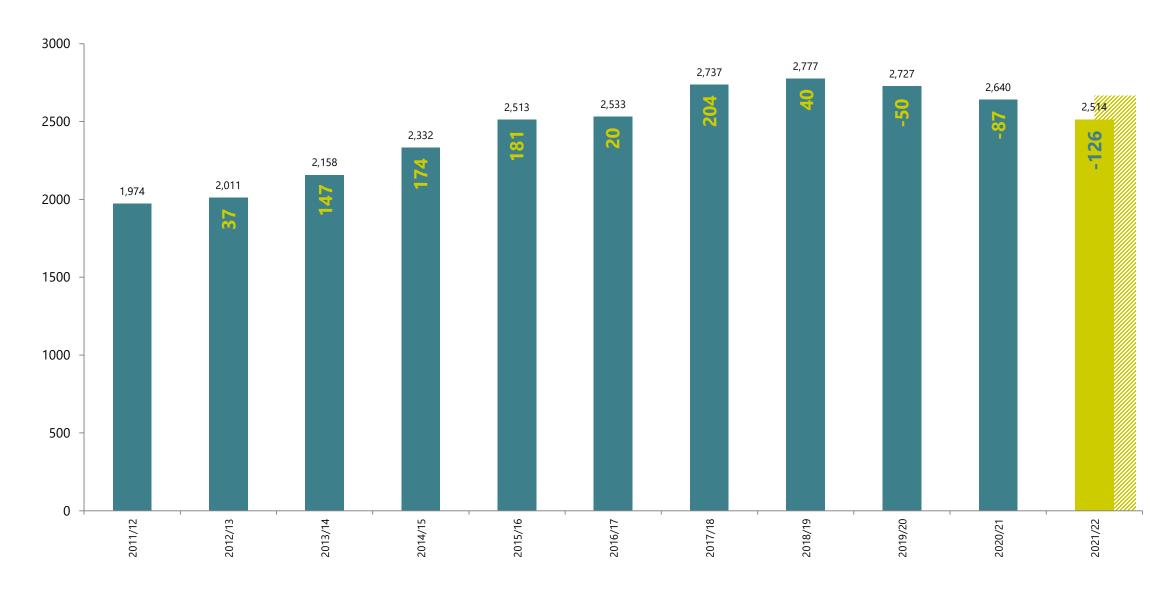




## **ENROLLMENT TRENDS (TK-12)**



## **ENROLLMENT TRENDS (TK and K)**







## COMMUNITY DEVELOPMENT UPDATE

## RESIDENTIAL DEVELOPMENTS

- Irvine Company
- Heritage Fields
- Irvine Business Complex
- UCI Housing
- Regional Housing Needs Assessment/Irvine Housing Element Update

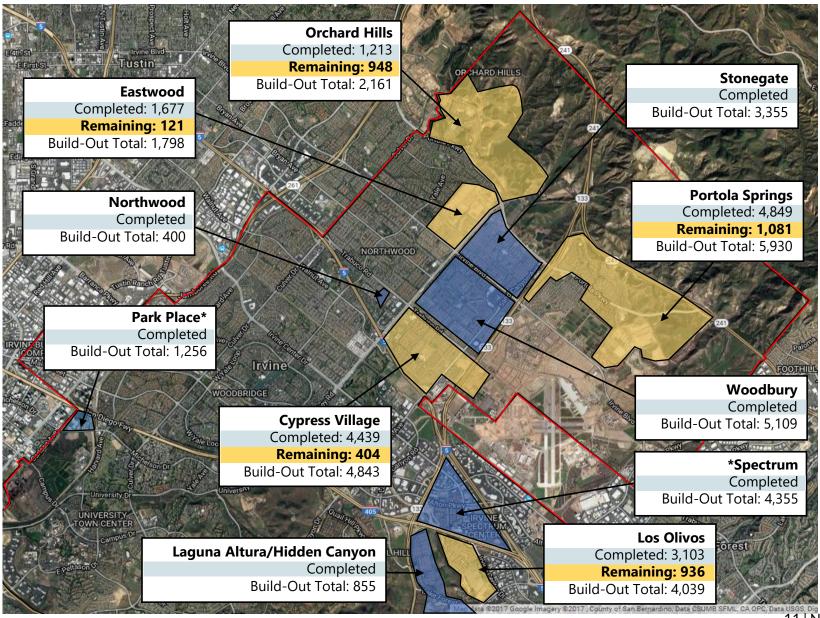


### IRVINE COMPANY DEVELOPMENT UPDATE

Total Unit Build-Out		
Development Status	# of Units	
Completed	30,611	
Remaining	3,490	
Total Buildout*	34,101	

\* Includes Spectrum and Park Place Apartments which are not part of the 2009 mitigation agreement but are otherwise subject to mitigation obligations.

Excludes approximately 100 affordable units in Portola Springs and Cypress Village to be built by the City through the Irvine Land Trust.



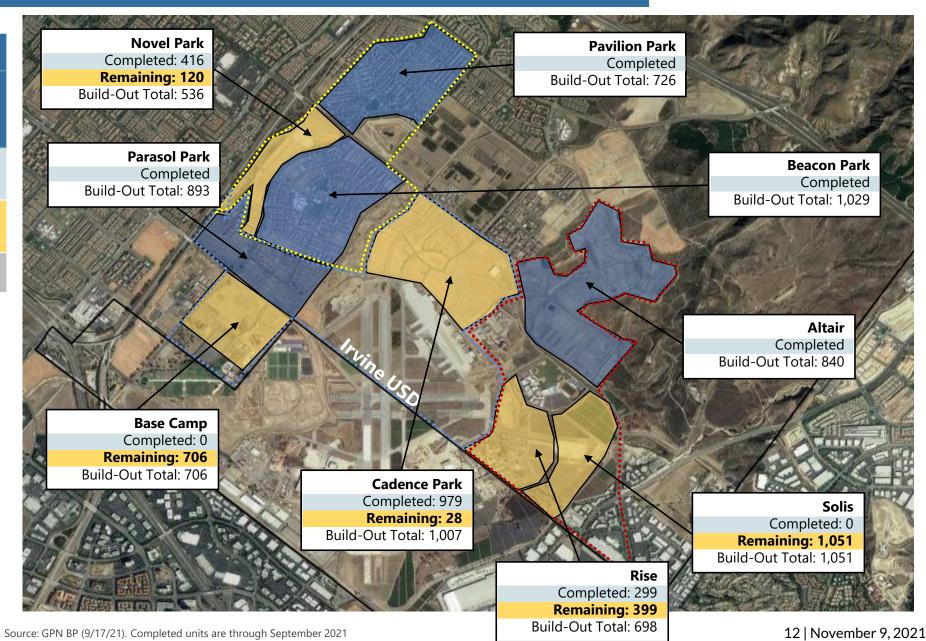


#### HERITAGE FIELDS DEVELOPMENT UPDATE

Total Unit Build-Out		
Development Status in IUSD	# of Units	
Completed	5,182	
Remaining	2,304	
Total Buildout*	7,486	

\*Excludes 565 senior affordable homes in Pavilion Park and Novel Park.

Total Entitlements in Heritage Fields is 10,500 units between Irvine USD and Saddleback Valley USD (Includes Affordable Housing Density Bonus)









## ALDERWOOD & OAK CREEK COMMUNITY UPDATE



### **ALDERWOOD ENROLLMENT UPDATE**

School	Capacity*	School Enrollment (2016)	Current Enrollment (2021)**
Alderwood ES	908	850	790

Community	Geo Enrollment (2016)	Current Geo Enrollment (2021)
Quail Hill	686	538
Los Olivos	104	142
Laguna Altura/Hidden Canyon	140	193
Total	930	873

<sup>•</sup> Geographic enrollment data may not align to actual school enrollment due to school choice, special programs, and displacements.



### OAK CREEK ENROLLMENT UPDATE

School	Capacity*	School Enrollment (2016)	Current Enrollment (2021)**
Oak Creek ES	1,001	911	951

Community	Geo Enrollment (2016)	Current Geo Enrollment (2021)
Oak Creek	819	710
Spectrum	211	364
Total	1,030	1,074

<sup>•</sup> Geographic enrollment data may not align to actual school enrollment due to school choice, special programs, and displacements.




Capacity is based on typical classroom loading standards





# DISTRICTWIDE PROJECT UPDATES

## PORTOLA HIGH SCHOOL EQUIP. COVER (COMPLETE)





## **WOODBURY ES RELOCATABLES (COMPLETE)**







## CADENCE PARK SCHOOL RELOCATABLES (COMPLETE)













Main Entrance to campus (rendering)







Library Courtyard (rendering)





Library Courtyard (progress photo)




Classroom Building C1





Kindergarten Area

## **ECLC RELOCATABLE (CONSTRUCTION)**





## **ELECTRONIC MARQUEES (PLANNING)**

#### Introduction

- There is an interest from elementary, K-8, and middle school principals to add electronic marquees at their school sites.
- While emails and social media posts remain an effective way to communicate with parents, not all parents actively are checking these modes of communication. Additional ways to share announcements, reminders, school accomplishments, fundraising updates, etc. is desired.
- Multiple school site PTA's have shown an interest in funding electronic marquees, however not all schools have the financial resources to procure them.
- Due to equity concerns, District will identify funds.

#### **Sample Electronic Marquees**







## **ELECTRONIC MARQUEES (PLANNING)**

#### Preliminary Estimated Implementation Cost

School	Approximate Cost Per Site	Number of Sites	Total Approximate Cost
Elementary	\$30,000	24	\$720,000
K-8	\$30,000	1	\$30,000
Middle	\$30,000	4	\$120,000
Other*	\$30,000	4	\$120,000
Total		33	\$990,000

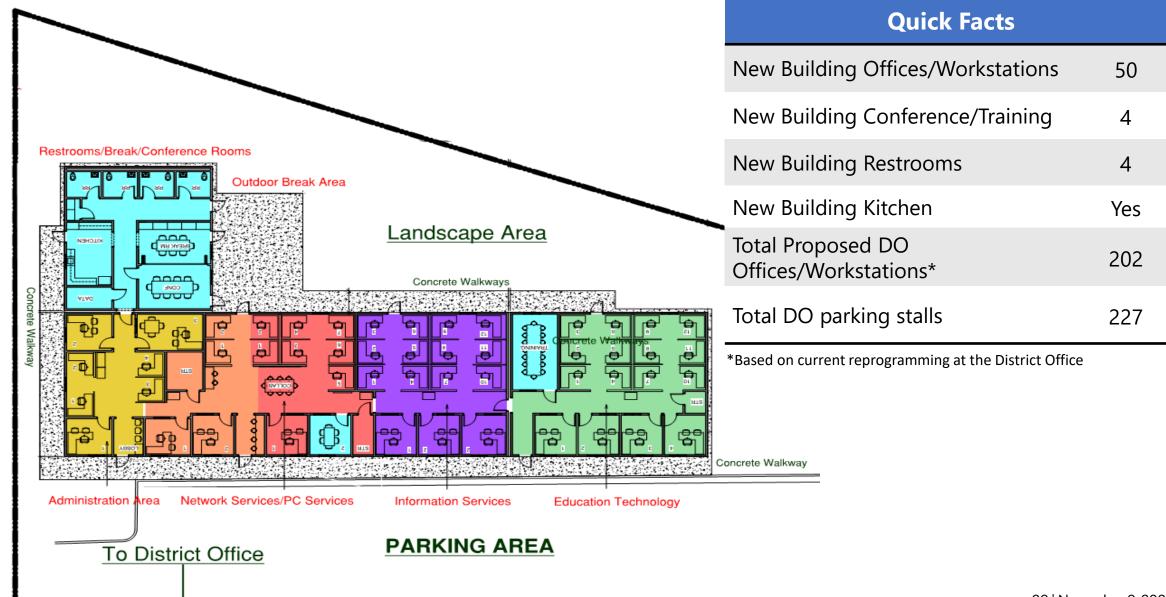


## **DISTRICT OFFICE EXPANSION (PLANNING)**





## **DISTRICT OFFICE EXPANSION (PLANNING)**





## **ACCESSIBLE PLAYGROUND EQUIPMENT (PLANNING)**

#### **Rationale**

- The Special Education Community Advisory Committee (CAC) voiced an interest in adding adaptive and inclusive play equipment at District elementary school sites.
- The Special Education team focused at primary school sites that offer programs to our most impacted students.
- Equipment was identified in order to support sensory needs for students as well as adaptive access for unique physical impairments.
- Proposal includes adaptive swings where the District provides programs for our most physically impacted students in the District.





## **ACCESSIBLE PLAYGROUND EQUIPMENT (PLANNING)**

#### **Pilot Program at Springbrook Elementary School**

 Springbrook Elementary School has acted as a pilot for accessible equipment since 2020 to support sensory needs for students as well as adaptive access for unique physical impairments. Occupancy surveys for the equipment have been positive and staff recommend proceeding with similar equipment at identified school sites.



#### **Project Timeline**

Anticipated completion by start of the 2022 school year

#### **Approximate Cost**

\$500,000 (CFD's and Fund 40)







# STATE FUNDING UPDATE

#### OFFICE OF PUBLIC SCHOOL CONSTRUCTION: NON-MEASURE E



#### **State Grants Received for Non-Measure E**

State Grants Received for Non-Measure E from Proposition 51 Bond funds

The State Grants funds are through the State School Facility Program currently under Proposition 51.

STATE FUNDED PROJECTS (Prop. 51)		
Site Name	<b>Amount Received</b>	
Cypress Village ES (New School)	\$25,660,246	
Northwood HS (Expansion)	\$4,785,541	
Irvine HS (Expansion)	\$5,834,348	
Portola Springs ES (New School)	\$30,701,042	
Beacon Park School (New School)*	\$39,693,767	
Northwood HS (Culinary Arts)	\$497,281	
Creekside HS (Culinary Arts)	\$545,953	
Jeffrey Trail MS (2015 Villas)	\$1,267,906	
Cypress Village ES (2015 Villas)	\$1,140,512	
Portola High School (New School)*	\$122,916,550	
Portola Springs ES (2016 Villas)	\$1,236,192	
Cypress Village ES (2016 Villas)	\$1,073,146	
Eastwood ES (New School)	\$30,195,387	
Portola Springs ES (2017 Villas)	\$1,153,523	
Rancho San Joaquin MS (Music CR)	\$398,771	
Cadence Park School (New School)*	\$42,947,948	
Total State Funded Applications (Non-Measure E)	\$310,048,113	

<sup>\*</sup>Per the District's mitigation agreement with the developer, all or a portion of the funds received from the state went to reimburse the developer.

#### OFFICE OF PUBLIC SCHOOL CONSTRUCTION: NON-MEASURE E



#### Step 1a: "Acknowledged" List

#### When no State Funding is available

- Project applications submitted beyond the Proposition 51 Bond Authority
- Subject to IUSD Board Resolution acknowledging exhaustion of funds
- ➤ Waiting for future State Bond

STEP 1A: OPSC ACKNOWLEDGED LIST		
Site Name	Estimated Funding	
Solis Park School (New School)	\$47,744,900	
Total State Funding Acknowledged (Non-Measure E)	\$47,744,900	

#### Step 1b: "Workload" List

#### When State Funding is available

- Project applications submitted to OPSC, waiting for staff review
- Anticipate funding under Proposition 51

STEP 1B: OPSC WORKLOAD LIST		
Site Name	Estimated Funding	
Canyon View ES (2018 Villas MOD)	\$1,671,000	
Canyon View ES (2018 Villas NC)	\$932,500	
Total State Funding Applications (Non-Measure E)	\$2,603,500	

#### OFFICE OF PUBLIC SCHOOL CONSTRUCTION: NON-MEASURE E



#### Step 2: "Unfunded (Lack of AB 55)" List

- Project applications have been fully reviewed by OPSC staff
- ➤ Subject to bi-annual Priority Funding Letter
- Project waiting for State Bond sale (Fall/Spring)

Step 3: "Ap	portioned" List
-------------	-----------------

- ➤ Project applications that were previously on the Unfunded (Lack of AB 55) list
- ➤ Submitted bi-annual Priority Funding Letter
- Shovel-Ready within 90 days of moving to Apportioned list
- > Ready for Fund Release request

STEP 2: OPSC UNFUNDED LIST		
Site Name	Amount Approved	
Cypress Village ES (2018 Relos)	\$1,308,500	
Total State Funded Applications (Non-Measure E)	\$1,308,500	

STEP 3: APPORTIONED LIST		
Site Name	<b>Amount Approved</b>	
Loma Ridge ES (New School)	\$35,516,121	
Total State Funded Applications (Non-Measure E)	\$35,516,121	

#### OFFICE OF PUBLIC SCHOOL CONSTRUCTION: MEASURE E



#### **State Grants Received for Measure E**

State Grants Received for Measure E from Proposition 51 Bond funds

The State Grants funds are through the State School Facility Program currently under Proposition 51.

STATE FUNDED PROJECTS (Prop. 51)		
Site Name	<b>Amount Received</b>	
Creekside High School (Series 1 CTEFP: Construction Technology)	\$439,400	
Woodbridge High School (Series 1 CTEFP: Performing Arts Center)	\$3,000,000	
College Park ES (Series 1: MOD)	\$527,914	
Culverdale ES (Series 1: MOD)	\$784,679	
Santiago Hills ES (Series 1: MOD)	\$625,105	
Total State Funds Received (Measure E)	\$5,377,098	

#### OFFICE OF PUBLIC SCHOOL CONSTRUCTION: MEASURE E



#### Step 1a: "Acknowledged" List

#### When no State Funding is available

- Project applications submitted beyond the Proposition 51 Bond Authority
- Subject to IUSD Board Resolution acknowledging exhaustion of funds
- ➤ Waiting for future State Bond (potentially in 2022)

#### Step 1b: "Workload" List

#### When State Funding is available

- Project applications submitted to OPSC, waiting for staff review
- Anticipate funding under Proposition 51 (by 2023 or sooner)

STEP 1A: ACKNOWLEDGED LIST		
Site Name	<b>Estimated Funding</b>	
Bonita Canyon ES (Series I: MOD)	\$152,700	
Greentree ES (Series I: MOD)	\$249,000	
Lakeside MS (Series I: MOD)	\$435,300	
Turtle Rock ES (Series 2: NC)	\$1,392,800	
Northwood ES (Series 2: NC)	\$1,304,500	
South Lake MS (Series 3A: NC)	\$447,200	
South Lake MS (Series 3A: MOD)	\$5,557,000	
Total State Funding Acknowledged (Measure E)	\$9,538,500	

STEP 1B: OPSC WORKLOAD LIST	
Site Name	<b>Estimated Funding</b>
Brywood ES (Series 1: NC)	\$1,094,000
Meadow Park ES (Series 1: MOD)	\$2,526,100
Meadow Park ES (Series 1: NC)	\$1,149,100
Total State Funding Anticipated (Measure E)	\$4,769,200

#### OFFICE OF PUBLIC SCHOOL CONSTRUCTION: MEASURE E



#### Step 2: "Unfunded (Lack of AB 55)" List

- Project applications have been fully reviewed by OPSC staff
- > Subject to bi-annual Priority Funding Letter

#### **Step 3: "Apportioned" List**

- ➤ Project applications that were previously on the Unfunded (Lack of AB 55) list
- Submitted bi-annual Priority Funding Letter
- Shovel-Ready within 90 days of moving to Apportioned list
- Ready for fund Release request funding under Proposition 51

STEP 2: OPSC UNFUNDED LIST	
Site Name	Amount Approved
Brywood ES (Series 1: MOD)	\$3,133,900
Woodbridge HS (Series 1: NC)	\$3,219,600
Springbrook ES (Series 1: NC)	\$1,211,500
Total State Funded Applications (Measure E)	\$7,565,000

STEP 3: APPORTIONED LIST	
Site Name	Amount Approved
Stone Creek ES (Series 1: MOD)	\$896,562
Stone Creek ES (Series 1: NC)	\$727,603
Irvine HS (Series 1: MOD)	\$4,256,129
University HS (Series 1: MOD)	\$735,286
Creekside HS (Series 1: NC)	\$1,166,945
Sierra Vista MS (Series 1: NC)	\$1,671,605
South Lake MS (Series 1: NC)	\$919,005
Eastshore ES (Series 1: MOD)	\$757,980
Eastshore ES (Series 1: NC)	\$833,174
Venado MS (Series 1: NC)	\$2,249,063
Rancho San Joaquin MS (Series 1: MOD)	\$571,899
Rancho San Joaquin MS (Series 1: NC)	\$1,176,896
Springbrook ES (Series 1: MOD)	\$3,472,248
Westpark ES (Series 1: MOD)	\$3,729,015
Total State Funded Applications (Measure E)	\$23,163,410
	00111 1 0 0004





# MEASURE E PROJECT UPDATES

#### CURRENT SCHEDULE (Series 2, AFAP, Series 3)





### BONITA CANYON ES (COMPLETE)






New Multipurpose Building

New Multipurpose Building



# BONITA CANYON ES (COMPLETE)





New Multipurpose Building

#### New Multipurpose Building



# TURTLE ROCK ES (COMPLETE)




New Classroom Building



**New Classroom Building** 

# TURTLE ROCK ES (COMPLETE)





New Classroom Building

#### New Classroom Building



### UNIVERSITY PARK ES (CONSTRUCTION)





New Classroom Building (complete)

New Classroom Building (complete)



### UNIVERSITY PARK ES (CONSTRUCTION)




Building E: New Design Lab (complete)



## NORTHWOOD ES (CONSTRUCTION)









### NORTHWOOD ES (CONSTRUCTION)





New Relocatable Classroom Buildings (complete)

**Nutrition Services Expansion (complete)** 



# NORTHWOOD ES (CONSTRUCTION)



Food S

Food Services Expansion (complete)

Food Services Expansion (complete)



## CANYON VIEW ES (CONSTRUCTION)





**Expanded Music Classrooms** 

#### **Expanded Music Classrooms**



### DEERFIELD ES (CONSTRUCTION)





Relocated Kindergarten Play Structure

#### New Classroom Building



### OAK CREEK ES (CONSTRUCTION)





New Classroom Building

Corridor Connecting New Classroom Building to Existing



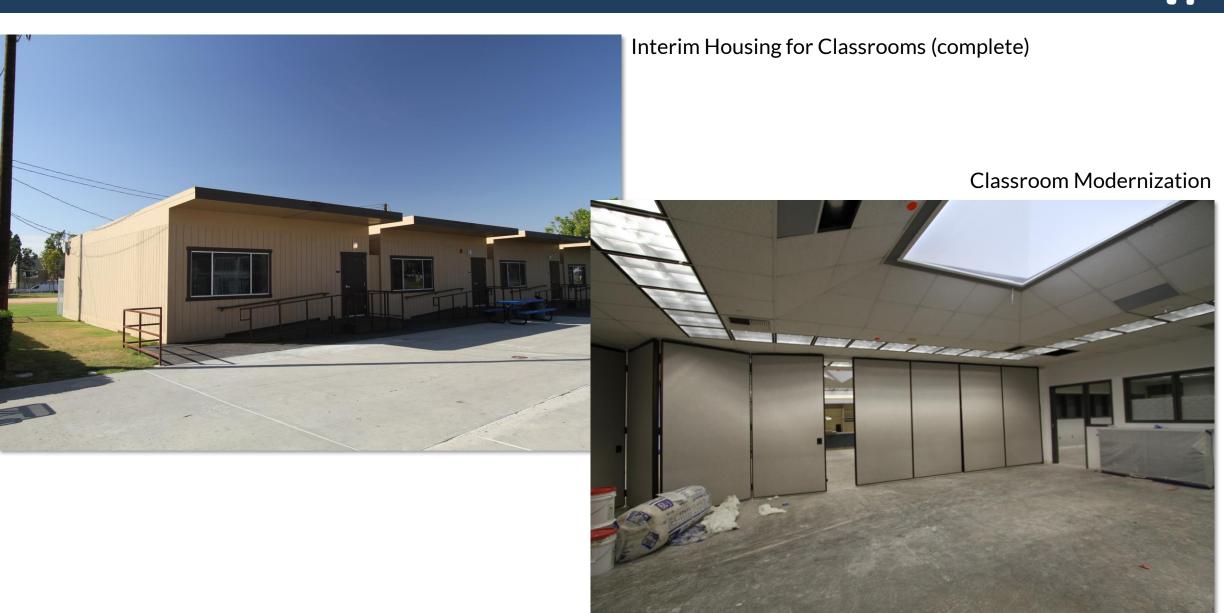
### PLAZA VISTA SCHOOL (CONSTRUCTION)





# SOUTH LAKE MS (CONSTRUCTION)





## SOUTH LAKE MS (CONSTRUCTION)



New Science Classrooms (complete)



#### Classroom Modernization

# SOUTH LAKE MS (CONSTRUCTION)



Music Classroom Expansion





56 | November 9, 2021

#### WOODBRIDGE HS (PLANNING)



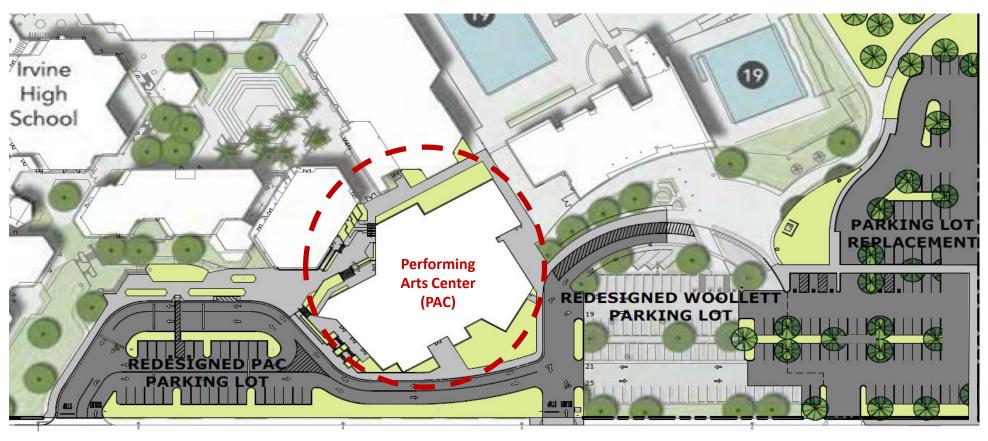
- Phase 1 of Building J and Building K Modernization (HVAC only)
  - > Phase 1 will focus on replacing HVAC system installed with original construction over 30 years ago
  - Phase 2 will focus on modernizing the interior of buildings in Series 5
- Building J and Building K (Two-Story Buildings)
  - New heat pumps in classrooms and on roof (40)
  - New exhaust fans (11)
  - New cooling tower (1), new boiler (1), and suction pumps (2)
  - ➤ New plumbing for units and equipment
  - New ductwork and ductwork replacement in select areas
  - Construction scheduled for summer 2022 and complete by start of 2022/2023 school year
- New HVAC system
  - > Update the HVAC system with controls to current code
  - Make HVAC system more energy efficient
  - Improve classroom environment




#### Scope of Work

- Construction of a new Performing Arts Center
- Single level seating
- 650 seats
- Black Box Theater

- Replacement Parking Lot
- Modifications to drop off
- Redesigned PAC parking lot



#### Irvine High School Walnut Parking Lot Count and Phasing Analysis




#### Irvine High School Walnut Parking Lot Current

Total Stalls: 228



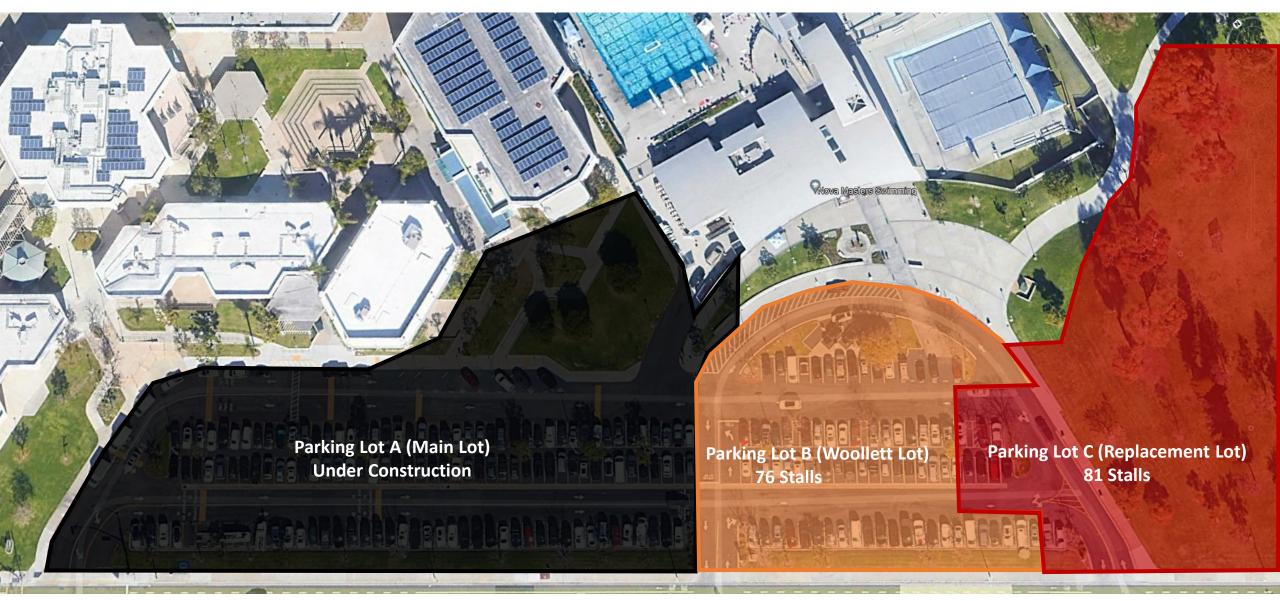
#### Irvine High School Parking Lot Phase 0 (Parking Lot Replacement) – Dec 2021 to March 2022

Total Stalls: 209, a reduction of 19 stalls from current 228 (A minimum of 40 stalls will be recuperated in the back lot)



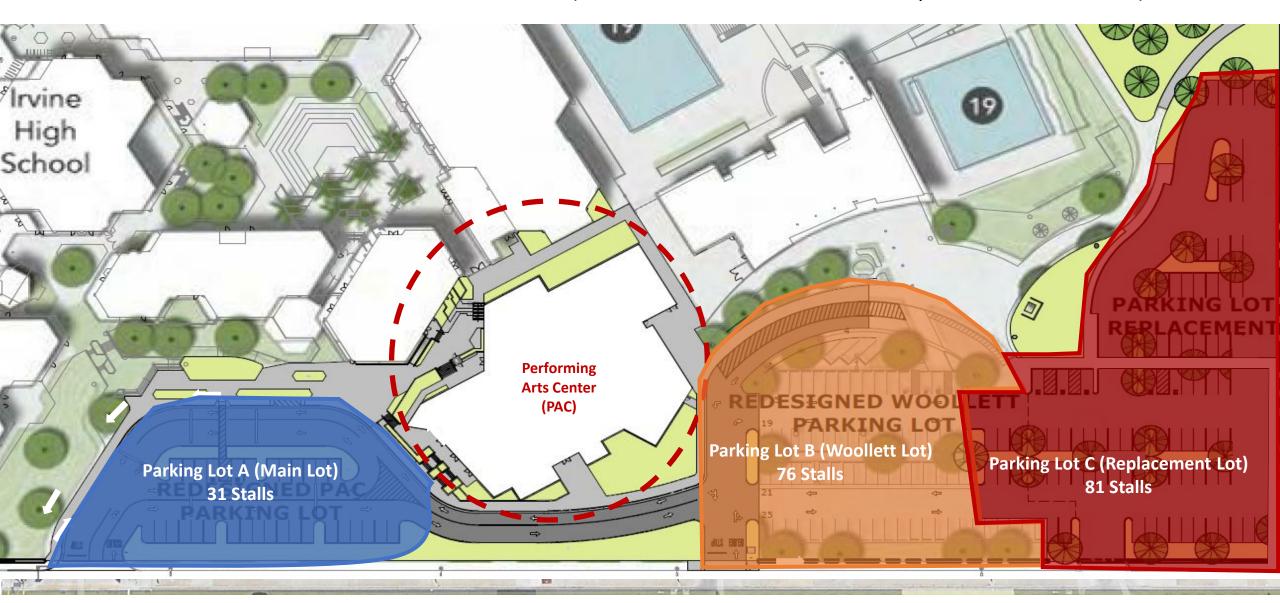
#### Irvine High School Parking Lot/PAC Phase 1 and 2 – June 2022 to November 2024

Total Stalls: 157, a reduction of 71 stalls from current 228 (A minimum of 40 stalls will be recuperated in the back lot)

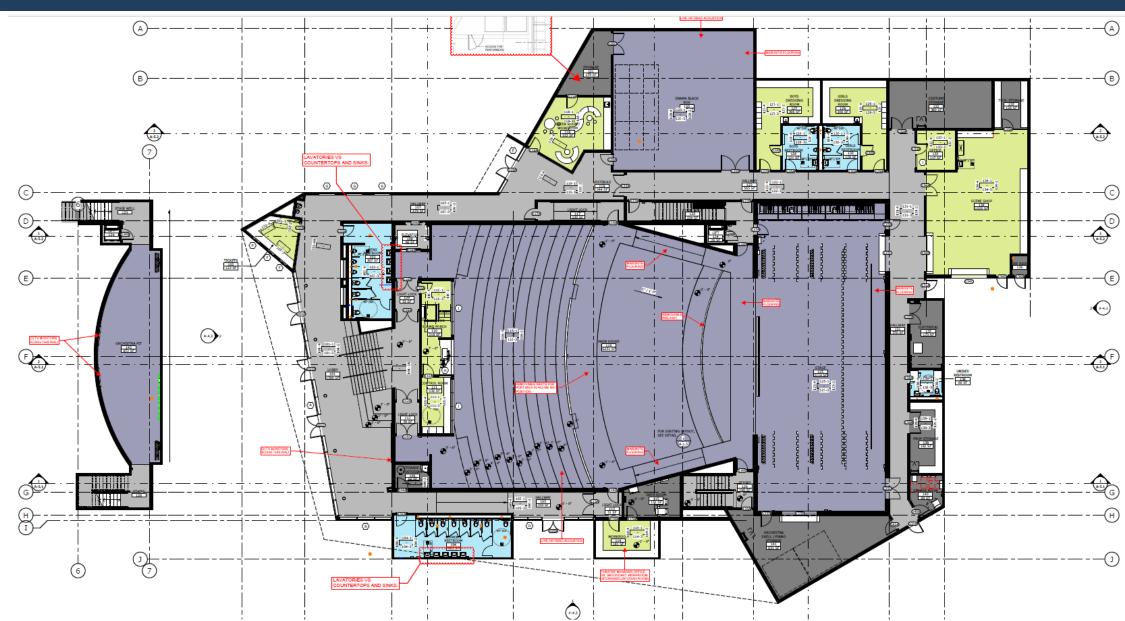


#### Irvine High School Complete

Total Stalls: 188, a reduction of 40 stalls from current 228 (A minimum of 40 stalls will be recuperated in the back lot)











New Performing Arts Complex (street view)

New Performing Arts Complex (drop off view)








New Performing Arts Complex (main entrance)

New Performing Arts Complex (courtyard)







New Performing Arts Complex (lobby)

New Performing Arts Complex (black box entrance)







New Performing Arts Complex (audience view)

New Performing Arts Complex (stage view)



#### CULVERDALE ES (PLANNING)





<sup>\*</sup>Layouts and configurations are conceptual and subject to change

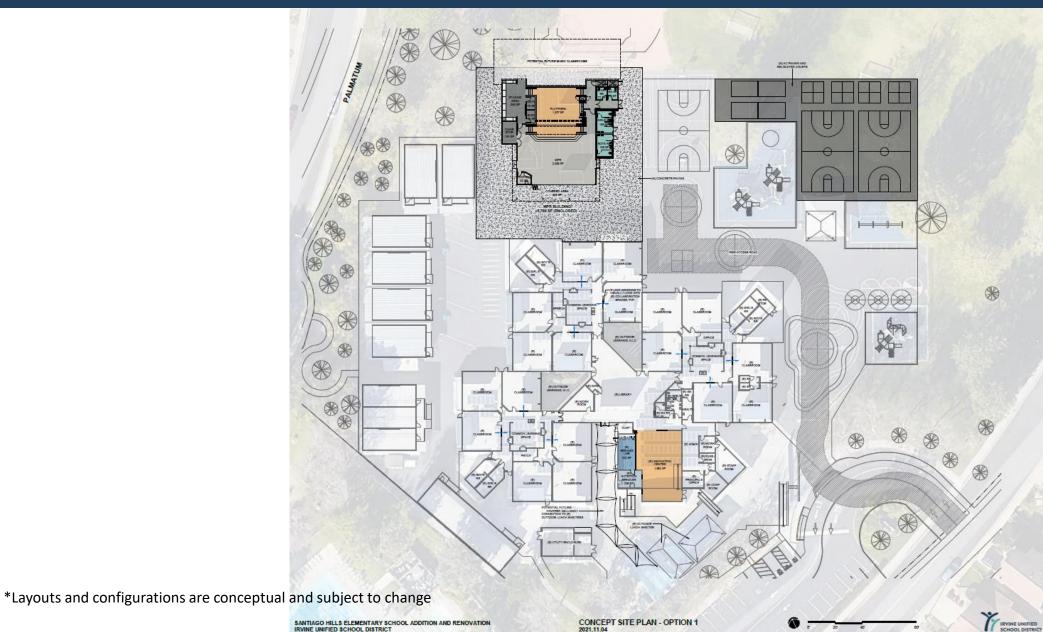
### GREENTREE ES (PLANNING)





#### SANTIAGO HILLS ES (PLANNING)





# QUESTIONS