

# MEASURE E

### **Citizens Oversight Committee Quarterly Meeting**

### April 26, 2021

**Board of Education** 

Paul Bokota, President Lauren Brooks Ira Glasky Sharon Wallin Cyril Yu





### Budget

- Financing
- **State Funding**
- Schedule
- **Project Updates**
- Series 1
- Series 2
- Series 3
- Augmented Funds to Accelerate Projects



# **BUDGET UPDATE MEASURE E FINANCING**

### MEASURE E ORIGINAL BOND SERIES

- Original Measure E Bond capacity based on annual Assessed
  Valuation growth within the SFID of 3% 4.5% to be issued in four Series
  - Yielding projected project funding of \$250.8 Million up to \$319.0 Million
  - Measure E initial budget set at \$250.8 Million
- Annually review Assessed Valuation to determine growth and potential impact to bonding capacity
- Based on growth within the SFID, assumptions increased to annual Assessed Valuation growth of 3.5%
  - Yielding projected project funding of \$281.0 Million up to \$319.0 Million
  - Increase number and frequency of Series from four to five

### MEASURE E REVISED BOND SERIES

- Series 1 funds received October 26, 2016
- Series 2 funds received September 13, 2018
- Series 3 funds received April 7, 2021

#### <u>ORIGINAL</u>

2016 (Series 1)	\$95.0M
2021 (Series 2)	\$51.9M
2025 (Series 3)	\$49.4M
2029 (Series 4)	\$54.5M
TOTAL	\$250.8M

#### ISSUED/PROPOSED

2016 (Series 1)	\$95.0M
2018 (Series 2)	\$41.0M
2021 (Series 3)	\$45.0M
2024 (Series 4)	\$45.0M
2028 (Series 5)	\$ 55.0M
TOTAL	\$281.0M*



\*Maximum Bond Capacity is \$319.0M

### MEASURE E INCREASED BOND SERIES 3

- Series 3 Bond sale increased by \$14.2 Million
  - Potentially bring projects forward Series 4 and/or Series 5
  - Facilities staff reviewing projects and will make recommendations
- Overall Bond total increased by \$8.7 Million

ISSUED/PROPOS	ED (1/2021)
2016 (Series 1)	\$95.0M
2018 (Series 2)	\$41.0M
2021 (Series 3)	\$ 30.8M
2024 (Series 4)	\$ 39.8M
2028 (Series 5)	\$65.7M
TOTAL	\$272.3M*

# ISSUED/PROPOSED (4/2021)2016 (Series 1)\$ 95.0M2018 (Series 2)\$ 41.0M2021 (Series 3)\$ 45.0M

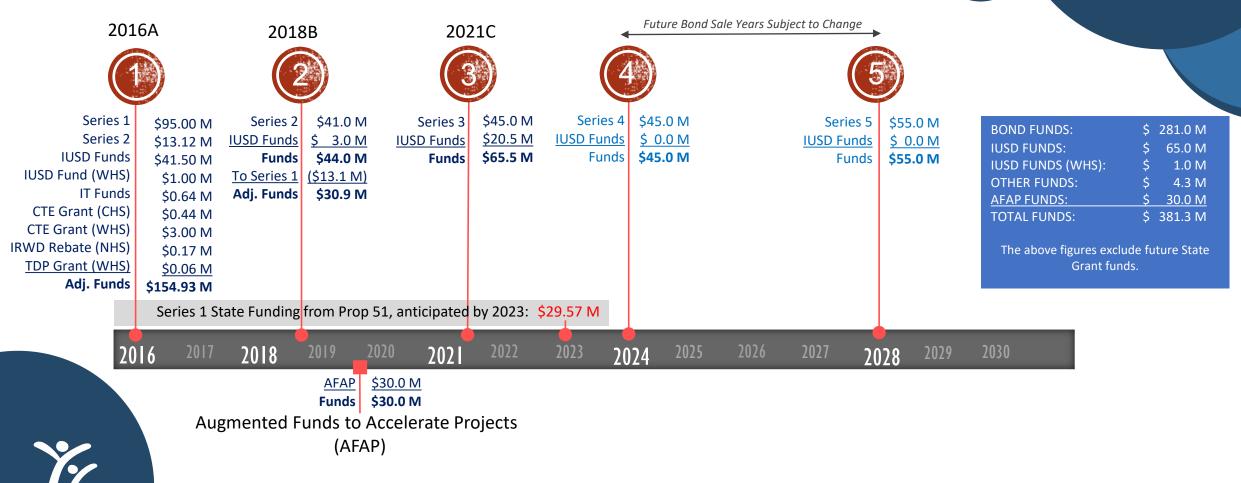
TOTAL	\$281.0M*
2028 (Series 5)	\$55.0M
2024 (Series 4)	\$45.0M
2021 (Series 3)	\$45.0IVI

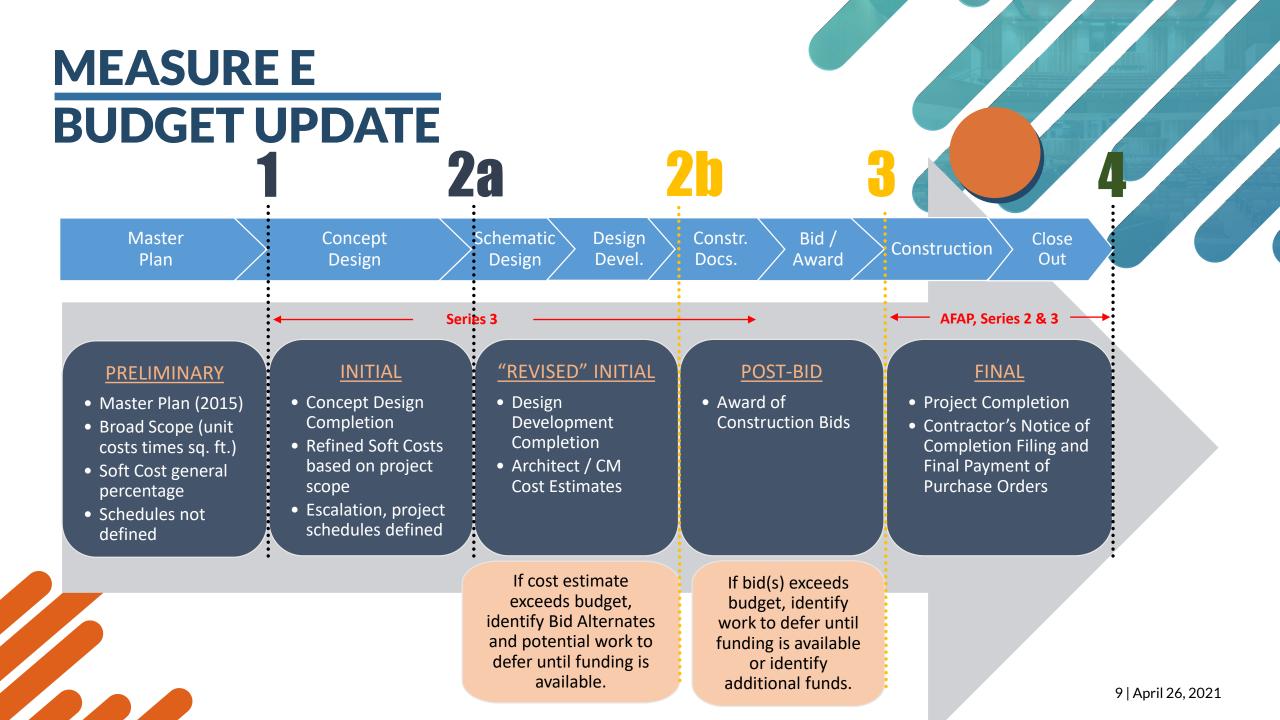
Yr

\*Maximum Bond Capacity is \$319.0M

# **BUDGET UPDATE PROGRAM BUDGET**

### MEASURE E FUNDING TIMELINE





### MEASURE E BUDGET UPDATE

	Bond		Total Funds Authorized	Project Expenditures/ Budgeted	Funds Available/(Deficit)							
Series	Sale	[A]	[B]	[C]	[D]	[E]	[F]	[G]	[H]	[1]	[/]	[K]
	Year	Bonds		District		State Grants Received	Other Grants /	Other Funds	Committed Funds to AFAP	[Sum of A thru H]		[I-J]
		Donus	Fund 01 (CFD 86-1)	Fund 25	Fund 40	(Fund 35)	Rebates	Other Funds	(Fund 35)	[sum of A tinu h]		[13]
Series 1	2016	\$ 108,115,495	\$ 23,000,000	\$ 13,500,000	\$ 6,000,000	\$ 3,439,400	\$ 219,031	\$ 643,875	\$-	\$ 154,917,801	\$ 151,290,680	\$ 3,627,121
Series 2	2018	\$ 27,884,505	\$-	\$-	\$ 3,000,000	\$-	\$-	\$-	\$-	\$ 30,884,505	\$ 32,692,860	\$ (1,808,355)
Series 3	2021	\$ 45,000,000	\$	\$	\$ 20,500,000	\$ -	\$	\$	\$	\$ 65,500,000	\$ 45,844,362	\$ 19,655,638
Series 4	2024	\$ 45,000,000	\$ -	\$ -	\$-	\$ -	\$ -	\$ -	\$ -	\$ 45,000,000	\$ 38,600,000	\$ 6,400,000
Series 5	2028	\$ 55,000,000	\$ -		\$ -	\$ -	\$ -	\$ -	\$ -	\$ 55,000,000	\$ 51,200,000	\$ 3,800,000
SUBTO	OTALS	\$ 281,000,000	\$ 23,000,000	\$ 13,500,000	\$ 29,500,000	\$ 3,439,400	\$ 219,031	\$ 643,875	\$-	\$ 351,302,306	\$ 319,627,902	\$ 31,674,404
AFAP	2019	\$-	\$-	\$-	\$-	\$-	\$-	\$-	\$ 30,000,000	\$ 30,000,000	\$ 25,572,695	\$ 4,427,305
тс	OTALS	\$ 281,000,000	\$ 23,000,000	\$ 13,500,000	\$ 29,500,000	\$ 3,439,400	\$ 219,031	\$ 643,875	\$ 30,000,000	\$ 381,302,306	\$ 345,200,597	\$ 36,101,709

### **MEASURE E**

### **POST-BID BUDGET vs INITIAL BUDGET**

	Completed Projects*		st-Bid Budget	F	inal Budget	t-Bid & Final get Variance
1	Bonita Canyon ES - Enclose Classrooms	\$	912,184	\$	868,451	\$ 43,733
2	College Park ES - Enclose Classrooms	\$	3,424,255	\$	3,248,271	\$ 175,984
3	Creekside HS - Expansion	\$	5,032,263	\$	4,843,117	\$ 189,146
4	Culverdale ES - Enclose Classrooms	\$	1,633,772	\$	1,601,117	\$ 32,655
5	Eastshore ES - Expansion	\$	6,132,736	\$	6,080,570	\$ 52,166
6	Greentree ES - Enclose Classrooms	\$	2,042,302	\$	1,913,892	\$ 128,410
7	Irvine HS - Modernizaton	\$	7,143,636	\$	6,922,265	\$ 221,371
8	Lakeside MS - Science Labs	\$	2,972,572	\$	2,892,181	\$ 80,391
9	Northwood HS - Field Improvements	\$	3,815,212	\$	3,692,908	\$ 122,304
10	Rancho San Joaquin MS - Science Labs	\$	5,680,277	\$	5,289,332	\$ 390,945
11	Santiago Hills ES - Enclose Classrooms	\$	1,498,668	\$	1,427,186	\$ 71,482
12	Sierra Vista MS - Science Lab	\$	4,871,155	\$	4,588,557	\$ 282,598
13	South Lake MS - Science Labs	\$	3,759,011	\$	3,557,805	\$ 201,206
14	Stone Creek ES - Enclose Classrooms/Expansion	\$	4,423,481	\$	4,295,488	\$ 127,993
15	University HS - Modernization	\$	5,002,422	\$	4,628,058	\$ 374,364
16	Venado MS - Science Labs	\$	5,318,603	\$	5,184,530	\$ 134,073
17	Westwood Basics Interim	\$	509,966	\$	411,938	\$ 98,028
	TOTALS	\$	64,172,514	\$	61,445,666	\$ 2,726,848

11 | April 26, 2021

# **BUDGET UPDATE**

## **IMPLEMENTATION PLAN**



NOTE: Schools organized by region, not by feeder schools

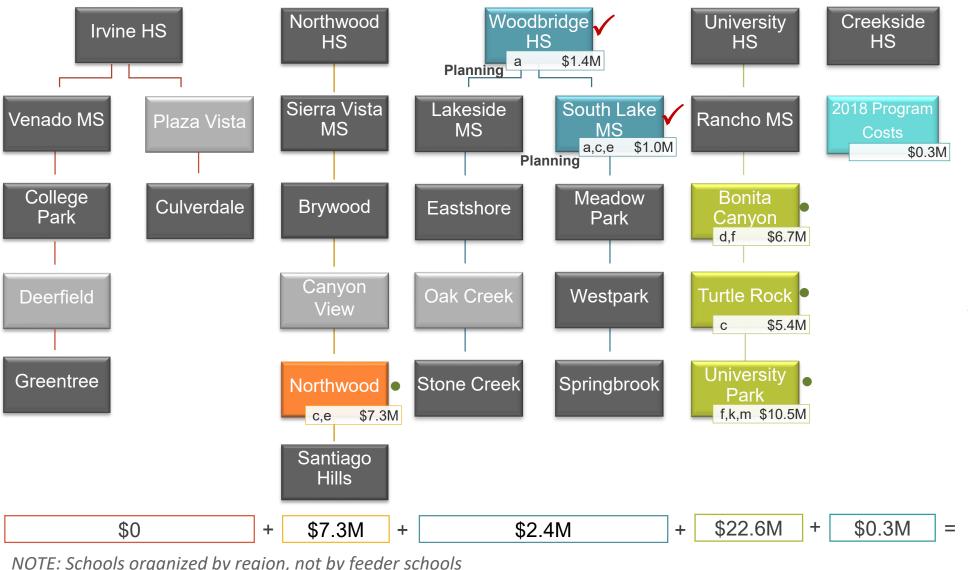
#### **Measure E Series 1 Projects and Costs**

Bond Sale in 2016A

\$154.9M

\$151.3M

\$3.6M



#### Measure E Series 2 Projects and Costs

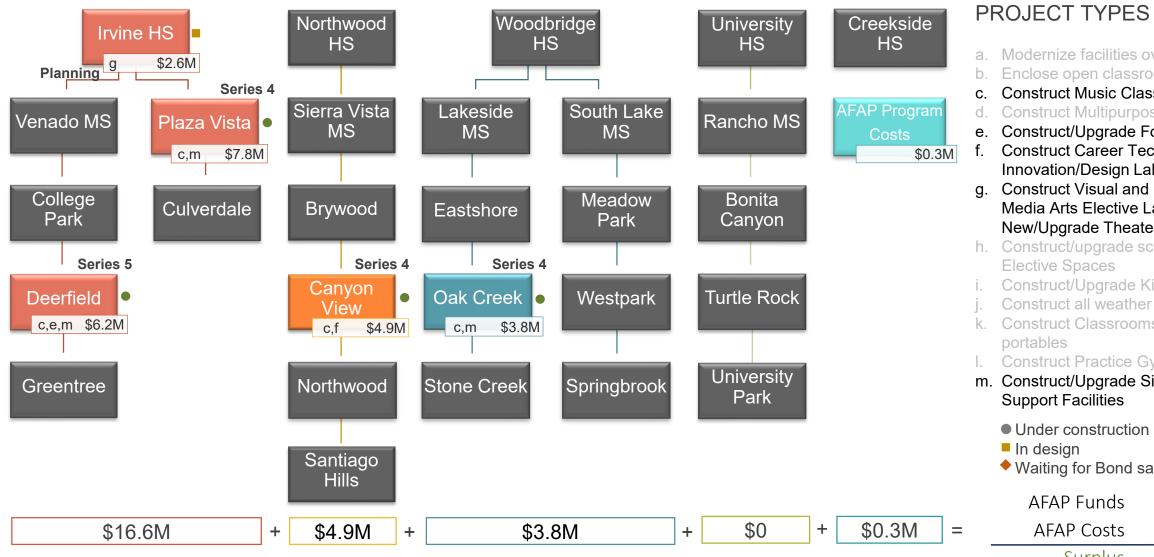
Bond Sale in 2018B

PROJECT TYPES



- b. Enclose open classrooms
- c. Construct Music Classrooms
- d. Construct Multipurpose Room
- e. Construct/Upgrade Food Service
- f. Construct Career Tech and Innovation/Design Labs
- g. Construct Visual and Performing Arts, Media Arts Elective Labs and New/Upgrade Theaters
- h. Construct/upgrade science labs and Elective Spaces
- i. Construct/Upgrade Kinder Classroom
- j. Construct all weather track and field
- k. Construct Classrooms to replace portables
- . Construct Practice Gym
- m. Construct/Upgrade Site Specific Support Facilities
  - Under construction
  - In design
  - Waiting for Bond sale
- Series 2 Funds \$30.9M Series 2 Costs \$32.7M Deficit <\$1.8M> Surplus (Series 1) \$3.6M Surplus \$1.8M

14 | April 26, 2021



NOTE: Schools organized by region, not by feeder schools

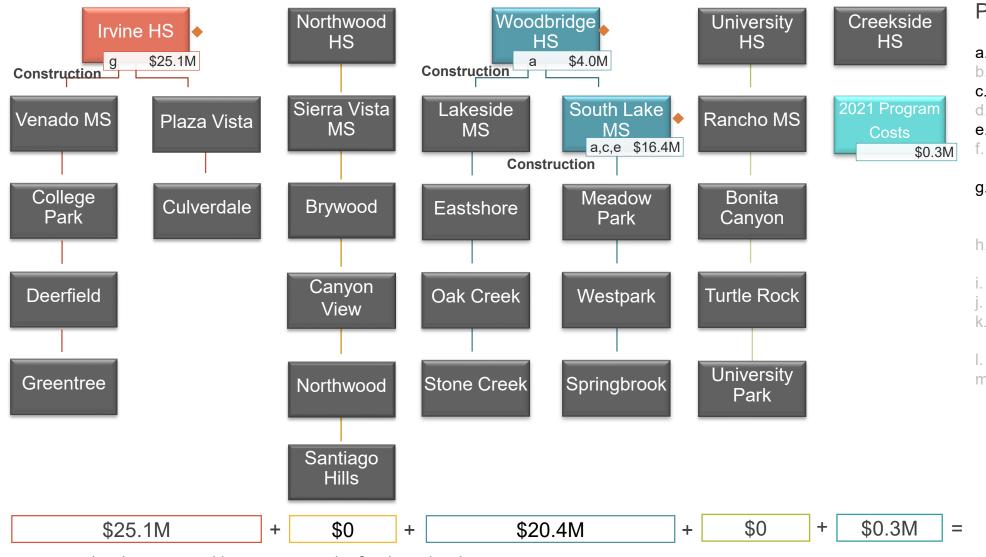
#### **Measure E AFAP Projects and Costs**

Funds Made Available in 2019

15 | April 26, 2021

- Modernize facilities over 25 yrs of age
- Enclose open classrooms
- Construct Music Classrooms
- **Construct Multipurpose Room**
- Construct/Upgrade Food Service
- Construct Career Tech and Innovation/Design Labs
- Construct Visual and Performing Arts, Media Arts Elective Labs and New/Upgrade Theaters
- Construct/upgrade science labs and **Elective Spaces**
- Construct/Upgrade Kinder Classroom
- Construct all weather track and field
- Construct Classrooms to replace portables
- **Construct Practice Gym**
- m. Construct/Upgrade Site Specific Support Facilities
  - Under construction
  - In design
  - Waiting for Bond sale
  - AFAP Funds \$30.0M \$25.6M **AFAP** Costs Surplus \$4.4M

#### 4/26/2021 Implementation Plan under review and will be updated



#### PROJECT TYPES



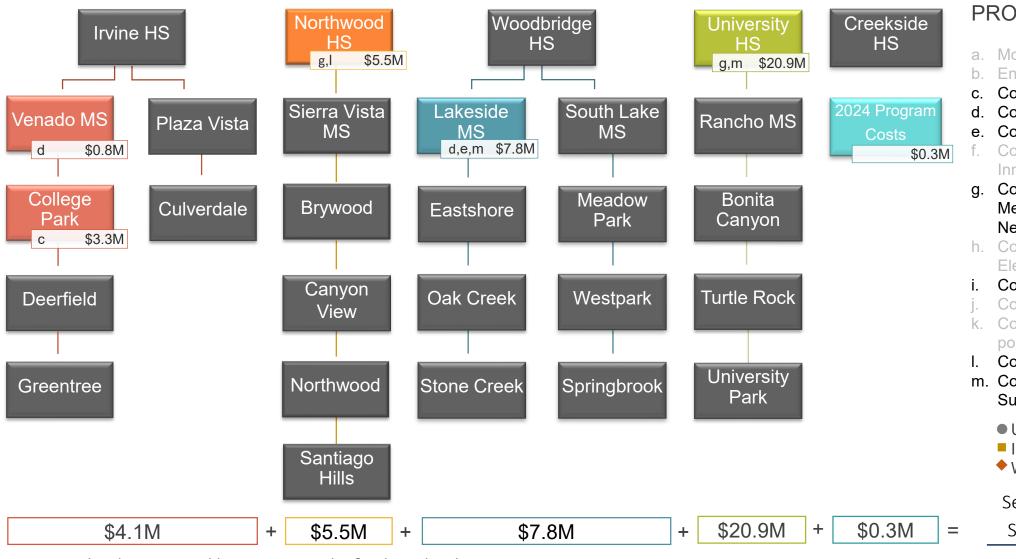
- a. Modernize facilities over 25 yrs of age
- b. Enclose open classrooms
- c. Construct Music Classrooms
- d. Construct Multipurpose Room
- e. Construct/Upgrade Food Service
- f. Construct Career Tech and Innovation/Design Labs
- g. Construct Visual and Performing Arts, Media Arts Elective Labs and New/Upgrade Theaters
- h. Construct/upgrade science labs and Elective Spaces
- i. Construct/Upgrade Kinder Classroom
- j. Construct all weather track and field
- k. Construct Classrooms to replace portables
- I. Construct Practice Gym
- m. Construct/Upgrade Site Specific Support Facilities
  - Under construction
  - In design
  - Waiting for Bond sale
  - Series 3 Funds\$54.3MSeries 3 Costs\$45.8MSurplus\$8.5M

NOTE: Schools organized by region, not by feeder schools

### Measure E Series 3 Projects and Costs

Bond Sale 2021

#### 4/26/2021 Implementation Plan under review and will be updated



**PROJECT TYPES** 



- a. Modernize facilities over 25 yrs of age
- b. Enclose open classrooms
- c. Construct Music Classrooms
- d. Construct Multipurpose Room
- e. Construct/Upgrade Food Service
- f. Construct Career Tech and Innovation/Design Labs
- g. Construct Visual and Performing Arts, Media Arts Elective Labs and New/Upgrade Theaters
- h. Construct/upgrade science labs and Elective Spaces
- i. Construct/Upgrade Kinder Classroom
- j. Construct all weather track and field
- k. Construct Classrooms to replace portables
- I. Construct Practice Gym
- m. Construct/Upgrade Site Specific Support Facilities
  - Under construction
  - In design
  - Waiting for Bond sale
  - Series 3 Funds\$39.8MSeries 3 Costs\$38.6M

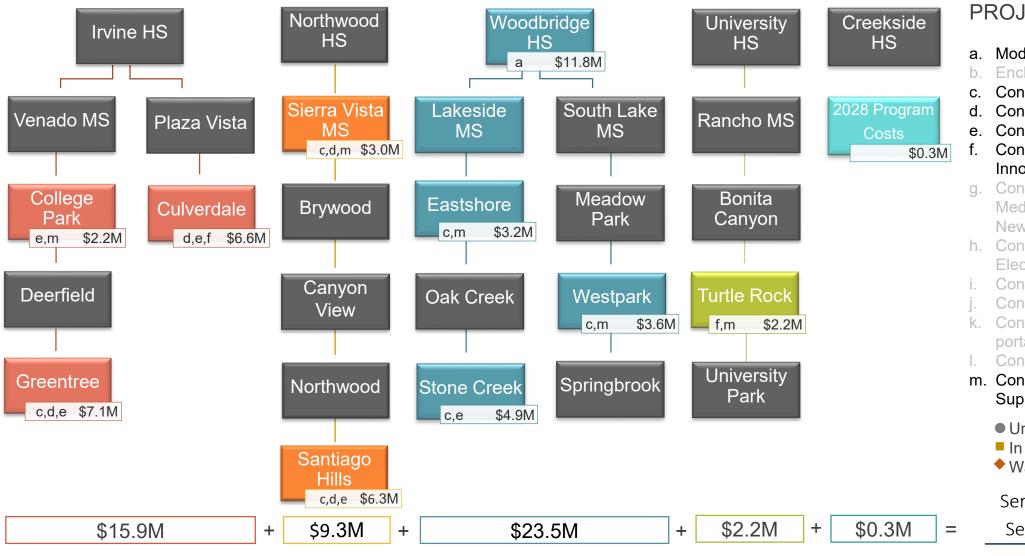
Surplus \$1.2M

NOTE: Schools organized by region, not by feeder schools

### **Measure E Series 4 Projects and Costs**

Pending Bond Sale Projected 2024

#### 4/26/2021 Implementation Plan under review and will be updated



#### **PROJECT TYPES**



- a. Modernize facilities over 25 yrs of age
- b. Enclose open classrooms
- c. Construct Music Classrooms
- d. Construct Multipurpose Room
- e. Construct/Upgrade Food Service
- Construct Career Tech and Innovation/Design Labs
- g. Construct Visual and Performing Arts, Media Arts Elective Labs and New/Upgrade Theaters
- h. Construct/upgrade science labs and Elective Spaces
- i. Construct/Upgrade Kinder Classroom
- j. Construct all weather track and field
- k. Construct Classrooms to replace portables
- . Construct Practice Gym
- m. Construct/Upgrade Site Specific Support Facilities
  - Under construction
  - In design
  - Waiting for Bond sale
  - Series 5 Funds\$55.0MSeries 5 Costs\$51.2MSurplus\$3.8M

NOTE: Schools organized by region, not by feeder schools

### **Measure E Series 5 Projects and Costs**

Pending Bond Sale Projected 2028



# **BUDGET UPDATE** SERIES 1



### **MEASURE E**

### **FINAL CHANGE ORDERS (SERIES 1)**

	Final Change Order Percentages (Series 1)																
School		Original Contract		Final Contract		Change Orders		Change Order %	School		Original Contract		Final Contract		Change Orders		Change Order %
	1 Bonita Canyon ES	\$ 68	7,833	\$	661,920	\$	(25,913)	-3.77%	14	Westpark ES	\$	7,535,025	\$	7,612,852	\$	77,827	1.03%
	2 College Park ES	\$ 1,947	7,472	\$	1,997,707	\$	50,235	2.58%	15	Brywood ES - Mod	\$	8,022,047	\$	8,634,679	\$	612,632	7.64%
	3 Culverdale ES	\$ 1,004	4,045	\$	1,020,602	\$	16,557	1.65%	16	Brywood ES - Music	\$	2,842,214	\$	2,773,341	\$	(68,873)	-2.42%
4	4 Greentree ES	\$ 1,263	3,711	\$	1,240,335	\$	(23,376)	-1.85%	17	Meadow Park ES - Mod	\$	9,640,387	\$	9,856,858	\$	216,471	2.25%
	5 Santiago Hills ES	\$ 1,053	3,407	\$	1,050,915	\$	(2,492)	-0.24%	18	Meadow Park ES - Music	\$	2,889,679	\$	2,838,289	\$	(51,390)	-1.78%
,	5 Stone Creek ES	\$ 3,15	5,560	\$	3,113,229	\$	(42,331)	-1.34%	19	Eastshore ES	\$	4,522,529	\$	4,597,990	\$	75,461	1.67%
	7 Northwood HS	\$ 2,940	6,419	\$	3,055,203	\$	108,784	3.69%	20	Venado MS	\$	3,798,615	\$	3,813,274	\$	14,659	0.39%
	3 Irvine HS	\$ 4,704	4,255	\$	4,843,227	\$	138,972	2.95%	21	Creekside HS	\$	3,681,144	\$	3,598,072	\$	(83,072)	-2.26%
00000	9 University HS	\$ 3,53	3,004	\$	3,519,126	\$	(13,878)	-0.39%	22	Springbrook ES- Mod	\$	8,110,543	\$	8,413,410	\$	302,867	3.73%
1	0 Sierra Vista MS	\$ 3,643	3,560	\$	3,526,896	\$	(116,664)	-3.20%	23	Springbrook ES- Music	\$	3,387,188	\$	3,245,008	\$	(142,180)	-4.20%
1	1 South Lake MS	\$ 2,75	3,376	\$	2,688,937	\$	(64,439)	-2.34%	24	Woodbridge HS-Field Imp	\$	2,568,204	\$	2,651,706	\$	83,502	3.25%
1	2 Lakeside MS	\$ 2,27	9,702	\$	2,214,866	\$	(64,836)	-2.84%	25	Woodbridge HS-PAC	\$	23,435,033	\$	22,782,163	\$	(652,870)	-2.79%
1	3 Rancho San Joaquin MS	\$ 4,20	1,968	\$	4,102,266	\$	(99,702)	-2.37%		TOTALS	\$ :	13,606,920	\$	113,852,871	\$	245,951	0.22%

### **MEASURE E SERIES 1 UPDATE**

Adjustmer	nt (10/	26/	2016)
Bond Series 1		\$	95,000,000
IUSD Funds		\$	29,600,000
IUSD Funds 1st Adj.		\$	6,800,000
F	UNDS	\$ 1	L31,400,000

Adjustment (06/	05/2	2018)	Current (04/26/2021)				
Bond Series 1	\$	95,000,000	Bond Series 1	\$	95,000,000		
IUSD Funds	\$	29,600,000	IUSD Funds	\$	29,600,000		
IUSD Funds 1st Adj.	\$	6,800,000	IUSD Funds 1st Adj.	\$	6,800,000		
IUSD Funds 2nd Adj.	\$	5,100,000	IUSD Funds 2nd Adj.	\$	5,100,000		
IUSD IT Infrastructure	\$	643,875	IUSD IT Infrastructure	\$	643,875		
CTE Grant (CHS)	\$	348,920	CTE Grant (CHS)	\$	439,400		
Bond Series 2	\$	13,115,495	Bond Series 2	\$	13,115,495		
FUNDS Approved	\$1	50,608,290	IRWD Rebate (NHS)	\$	174,591		
			Fund 40 to WHS Field	\$	1,000,000		
			CTE Grant (WHS)	\$	3,000,000		
			TDP Grant (WHS)	\$	44,440		

FUNDS Available \$154,917,801

CURRENT EXPENDITURES \$ 151,290,680

SURPLUS \$ 3,627,121





# **BUDGET UPDATE** SERIES 2



### MEASURE E SERIES 2 UPDATE

Initial Budget (01/19/2019)			Adjustment (12/	/2020)	Current (04/26/2021)				
Bond Series 2	\$	41,000,000	Bond Series 2	\$	41,000,000	Bond Series 2	\$	41,000,000	
Bond Funds to Series 1	\$	(13,115,495)	Bond Funds to Series 1	\$	(13,115,495)	Bond Funds to Series 1	\$	(13,115,495)	
IUSD Funds	\$	-	IUSD Funds	\$	3,000,000	IUSD Funds	\$	3,000,000	
FUND	s \$	27,884,505	FUNDS Approved	\$	30,884,505	FUNDS Approved	\$	30,884,505	
						PROJECT BUDGETS	\$	32,692,860	

- DEFICIT \$ (1,808,355)
- Series 1 Surplus
   \$ 3,627,121
  - *SURPLUS FUNDS \$* 1,818,766



# BUDGET UPDATE AFAP



### MEASURE E AFAP UPDATE

Initial Budget (11	/19	9/2019)	Current Initial Budget (04/26/2021)
Fund 35	\$	30,000,000	Fund 35 \$ 30,000,000
FUNDS	\$	30,000,000	FUNDS \$ 30,000,000
CURRENT BUDGET	\$	26,474,790	CURRENT BUDGET \$ 25,572,695
SURPLUS FUNDS *	\$	3,525,210	<i>SURPLUS FUNDS</i> * \$ 4,427,305

\* Surplus funds will go back to Fund 35, not into Measure E funds.

# STATE FUNDING MEASURE E PROJECTS

### OFFICE OF PUBLIC SCHOOL CONSTRUCTION PROCESS



### State Grants Received for Measure E

State Grants Received for Measure E from Proposition 51 Bond funds

STATE FUNDED PROJECTS (Prop. 51)								
Site Name	<b>Amount Received</b>							
Creekside High School								
(Series 1 CTEFP: Construction Technology)	\$439,400							
Woodbridge High School (Series 1 CTEFP: Performing Arts Center)	\$3,000,000							
College Park ES (Series 1: MOD)	\$527,914							
Culverdale ES (Series 1: MOD)	\$784,679							
Santiago Hills ES (Series 1: MOD)	\$625,105							
Total State Funded Received	\$5,377,098							

The State Grants funds are through the State School Facility Program currently under Proposition 51.

### OFFICE OF PUBLIC SCHOOL CONSTRUCTION PROCESS



#### Step 1a: "Acknowledged" List

When no State Funding is available

- Project applications submitted beyond the Proposition 51 Bond Authority
- Subject to IUSD Board Resolution acknowledging exhaustion of funds
- Waiting for future State Bond (potentially in 2022)

#### Step 1b: "Workload" List

#### When State Funding is available

- Project applications submitted to OPSC, waiting for staff review
- Anticipate funding under Proposition 51 (by 2023 or sooner)

STEP 1A: ACKNOWLEDGED LIST	
Site Name	<b>Estimated Funding</b>
Bonita Canyon ES (Series I: MOD)	\$152,700
Greentree ES (Series I: MOD)	\$249,000
Lakeside MS (Series I: MOD)	\$435,300
Total State Funding Acknowledged	\$837,000
STEP 1B: OPSC WORKLOAD LIST	
Site Name	Anticipated Funding
Stone Creek ES (Series 1: MOD)	\$896,500
Stone Creek ES (Series 1: NC)	\$727,600
Irvine HS (Series 1: MOD)	\$4,256,100
University HS (Series 1: MOD)	\$735,200
Creekside HS (Series 1: NC)	\$1,166,900
Sierra Vista MS (Series 1: NC)	\$1,671,600
South Lake MS (Series 1: NC)	\$919,000
Eastshore ES (Series 1: MOD)	\$757,900
Eastshore ES (Series 1: NC)	\$833,100
Venado MS (Series 1: NC)	\$2,249,000
Rancho San Joaquin MS (Series 1: MOD)	\$571,800
Rancho San Joaquin MS (Series 1: NC)	\$1,105,400
Springbrook ES (Series 1: NC)	\$3,059,800
Westpark ES (Series 1: MOD)	\$3,729,000
Brywood ES (Series 1: MOD)	\$3,133,900
Brywood ES (Series 1: NC)	\$458,900
Meadow Park ES (Series 1: MOD)	\$2,757,800
Meadow Park ES (Series 1: NC)	\$513,900
Total State Funding Anticipated	\$29,543,400

### OFFICE OF PUBLIC SCHOOL CONSTRUCTION PROCESS



#### Step 2: "Unfunded (Lack of AB 55)" List

- Project applications have been fully reviewed by OPSC staff
- Subject to bi-annual Priority Funding Letter

### Series 1 has <u>0 projects</u> on this list

#### Step 3: "Apportioned" List

- Project applications that were previously on the Unfunded (Lack of AB 55) list
- Submitted bi-annual Priority Funding Letter
- Shovel-Ready within 90 days of moving to Apportioned list
- Ready for fund Release request funding under Proposition 51

#### - Series 1 has <u>0 projects</u> on this list

# MEASURE E PROGRAM SCHEDULE

### CURRENT SCHEDULE (Series 2, AFAP, Series 3)





# MEASURE E PROJECT UPDATES

# **PROJECTS UNDER**

# **CONSTRUCTION (Series 2)**



### BONITA CANYON ES (New Multipurpose Building)





### TURTLE ROCK ES (New Classroom Building)





### UNIVERSITY PARK ES (New Classroom Building and Renovations)





# NORTHWOOD ES (New Classroom Building and Food Services Renov.)





#### Classroom Building\*

#### Classroom Building Interior\*





\*Construction to begin June 2021 37 | April 26, 2021




# **CONSTRUCTION (AFAP)**



# CANYON VIEW ES (Music Expansion / Innovation & Design Labs)





## OAK CREEK ES (New Classroom Building and Lunch Shelter)





# DEERFIELD ES (New Classroom Building and Food Services Renov.)





# PLAZA VISTA SCHOOL (New Classroom Building and Kinder Renov.)






# **PROJECTS IN**

**DESIGN (Series 3)** 



### SOUTH LAKE MS (Modernization/Expansion)





## WOODBRIDGE HS (HVAC Upgrades)

- Building J and Building K (two-story buildings)
  - New heat pumps in classrooms and on roof (40)
  - New exhaust fans (11)
  - New cooling tower (1), new boiler (1), and suction pumps (2)
  - New plumbing for units and equipment
  - New ductwork and ductwork replacement in select areas
  - Construction scheduled for summer 2022 and complete by start of 2022/2023 school year
- New HVAC system
  - Update the HVAC system with controls to current code
  - Make HVAC system more energy efficiency
  - Improve classroom environment
- Phase 1 of Building J and Building K Modernization (HVAC only)
  - Phase 1 will focus on replacing HVAC system installed with original construction over 30 years ago
  - Phase 2 will focus on modernizing the interior of buildings in Series 5

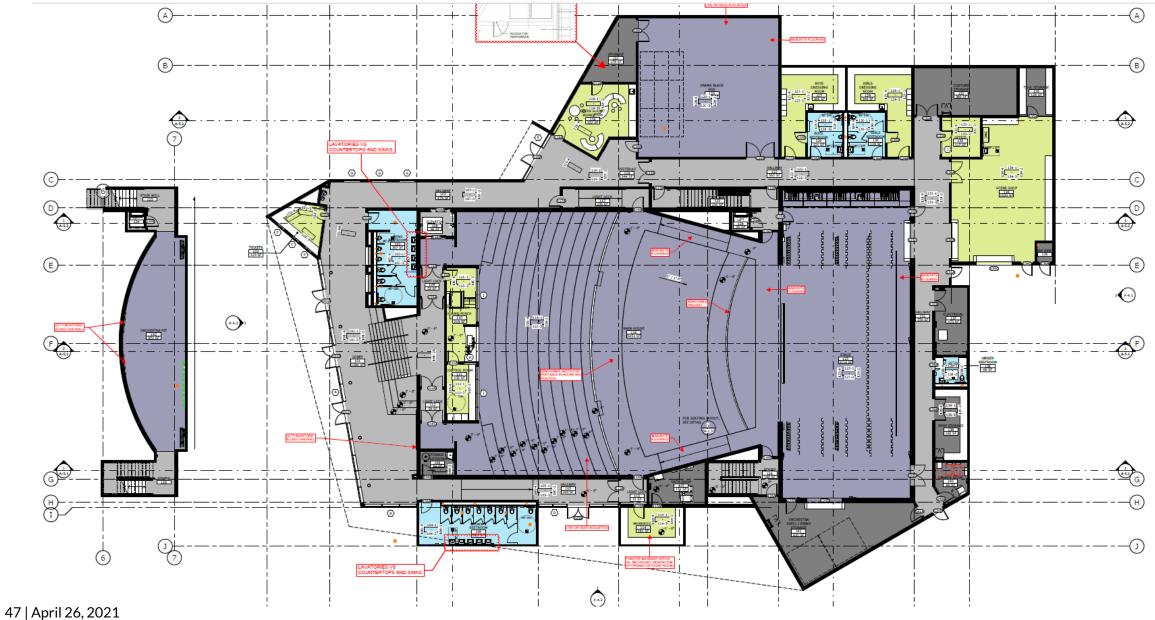


#### <u>Design</u> <u>Parameters</u>

- Placement of new Performing Arts Complex
- Single story building
- 650 seats
- Black Box theater
- Realignment of drive aisles
- Modification to parking lot











New Performing Arts Complex (aerial view)

#### New Performing Arts Complex (street view)





Courtyard



